

Curriculum Information Evening

Year 1

<u>Aims</u>

- To provide more information for parents about the Year 1 Curriculum
- To highlight key events across the year
- Share information on how you can help/support your child with their learning

Inspire Education Trust Together we achieve, individually we grow

We are part of Inspire Education Trust





- Walsgrave Church of England Academy
- Clifford Bridge Academy
- Whittle Academy
- Hearsall Community Academy
- Stockingford Academy
- Blue Coat Church of England Academy




- 6 schools 5 Primary 1 Secondary
- Mixed MAT 2 Church of England schools
- Pupils 3,800
- Staff 500
- 2 Local Authorities

Working together for the benefit of all of our pupils and staff

The tree that stands proud and strong. Planted in rich soil, our roots provide the safety so that we can all grow: the branches give the strength to weather whatever the seasons bring. Each unique leaf has the chance to thrive, adding to the beauty and wonder of the tree. Animals scurry, jump and explore, learning every day and having fun. Even the biggest tree needs the warmth and light of the sun, the rain from above and new leaves to grow each year. We are all part of God's plan. The roots, the branches and the animals are all called together so we can all flourish and make Walsgrave stand strong.

"For I know the plans I have for you," declares the Lord, "plans to prosper you and not to harm you, plans to give you hope and a future".









Miss Palfrey Year 1P Teacher



Mrs Collins Year 1C Teacher

Mrs Coates Year 1 TA








Mrs Crowter Year 2C Teacher KS1 Phase Leader



A typical day in Year 1

Morning activities:

- Assembly
- Maths
- Phonics
- English
- DSR





Whatever Next!

JILL MURPHY

Afternoon activities:

- Reading
- Theme
- Science
- PSHE
- RE
- PE
- ICT
- Handwriting





Curriculum Subjects

- English
- Mathematics
- Science
- The Thematic Curriculum
- Religious Education
- PSHE
- Computing/ICT
- PE



English in Year 1

- Reading/DSR
- Writing
- RWInc
- Grammar
- Punctuation
- Handwriting
- Spelling Summer term



_

Reading in Year 1

Key objectives for Year 1:

- To use phonic knowledge to read words
- To understand the text they read
- To know all phonic sounds
- To read Year 1 high frequency words by sight
- Re-telling familiar stories
- Discuss the main events of a story

High Frequency Words

Set 1

I	the	and	â	to
said	in	he	of	it
Was	you	they	ón	she
is	for	۵Ť	his	but
that	with	all	we	can

⊕Set 2

are	up	had	my	her
what	there	out	this	have
went	be	like	some	SO
not	then	were	gó	little
۵S	no	տստ	one	them
	what went not	what there went be not then	what there out went be like not then were	whatthereoutthiswentbelikesomenotthenwerego

Set 3

do	me	down	dad	big
when	it's	see	looked	very
look	don't	come	will	into
back	from	children	him	Mr
get	just	nów	came	oh

Set 4				
about	gót	their	people	your
put	could	house	old	100
by	day	made	time	I'm
if	help	Mrs	called	here
off	asked	Saw	make	an

Year 1

[today	says	has	where	once
[ask	friend	school	pull	full
[our	love	push		

Months of the year

January	February	March	April	Мау
June	July	August	September	October
November	December			

Colours

red	yellow	white	black	green
orange	pink	brown	grey	silver
gold	blue	purple		

Days of the week

Monday	Tuesday	Wednesday	Thursday	Friday
Saturday	Sunday			



RWInc – Set 1 & 2




Read Write Inc.

Desktop Speed Sounds Chart

C Oxford University Press 2016

Speed Sounds Set 1





RWInc – Set 3

ew

e



f ff ph	l ll le	m		n nn kn	r rr wr	s ss c ce	v ve	Z	z z e	s t c	i	th	ng nk
b bb	ck ch	d dd	9 99	h 	j g ge dge	р pp	qu	t tt	1.22	w /h	x	y	ch tch
a		e e ea	i		0	u	a a a	e	e e e	a	i	gh -e ie i y	ow 0-e 0a 0
00 u-e ue ew		a		or oor ore aw au	air are	ir ur er	ou ow		y	ir	e	ear	ure





<u>Phonics session</u> Wednesday 5th October 9am -10am approx

Introduction to RWInc with Mrs Crowter Classroom demonstration with children





Writing in Year 1



- To say out loud a sentence before they write it
- To create a sequence of sentences to form a short text
- To read their writing and check it makes sense
- To read aloud their writing to others



Grammar and Punctuation

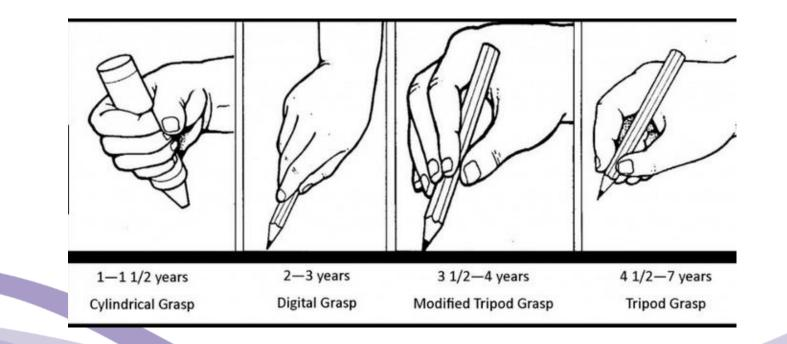
Key objectives for Year 1:

- To use capital letter, full stop, finger spaces
- To understand and begin to use question marks and exclamation marks
- To use capital letters for people, places and days of the week
- To begin to identify nouns, adjectives and verbs in sentences
- To begin to use past and present tense correctly

Handwriting

Key objectives for Year 1:

- To hold a pencil correctly
- To form letters and numbers correctly



Spelling



Key objectives for Year 1: Summer term

- To spell most of the HFW and Y1 common exception words
- To spell words using their phonic knowledge
- To spell words ending in -s or -es correctly
- To spell days of the week

Year 1 Com	mon Excep	tion Words
the	they	one
a	be	once
do	he	ask
to	me	friend
today	she	school
of	we	put
said	no	push
says	go	pull
are	SO	full
were	by	house
was	my	our
is	here	
his	there	
has	where	
I	love	
you	come	
your	some	twinkLosuk

Handwriting





To form letters correctly.

Maths in Year 1

Key objectives for Year 1:

- To count, read and write numbers to 100
- To write words for numerals to 20
- To count in multiples of 2s, 5s and 10s
- Identify 1 more/less to 100



- To identify and represent numbers using objects, pictures and a number line.
- To add and subtract numbers to 20
- To know number bonds to 20



Maths vocabulary

- Most, greater than, more
- Less, less than, least
- Addition
- Subtraction
- Equals





Science in Year 1



- Heads, Shoulder, Knees and Toes
- Weather Watchers
- The Pets Factor
- Marvellous Materials
- Plant Detectives
- Into the Wild



The Thematic Curriculum

- The subjects covered within The Thematic Curriculum are History, Geography, Music, Art and Design Technology.
- There are also key opportunities to apply skills from English, Maths, Science and ICT.

In the Toy Box (S) Toys through the generations

The Big Smoke (A & L) Coventry/Nuneaton, London and The Great Fire

Ahoy There! (H)

Pirates and Sea Explorers

PE

- Areas covered include: dance, gymnastics, athletics, team games
- Indoor PE kit Dark-coloured shorts, plain white T-shirt, pumps
- Outdoor PE kit e.g. trainers for outdoor PE, jogging bottoms, jumper etc
- Long hair tied back
- No jewellery

This term, P.E. sessions will take place on Tuesday & Thursday. Come to school in PE kit on these days.





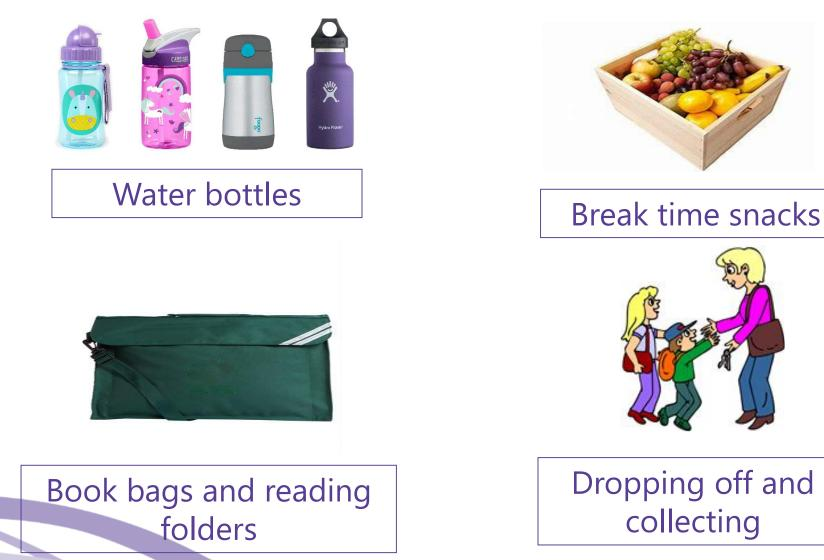
Absence/Illness

- Please phone school on the first day
- Please limit appointments in the school day
- Holiday requests during term time only approved in exceptional circumstances!
- Medicines in school
 - Asthma inhalers labelled please!
 - Prescription medicines to the office.
 - Please speak to Michelle about a healthcare plan





Other information



<u>Uniform</u>

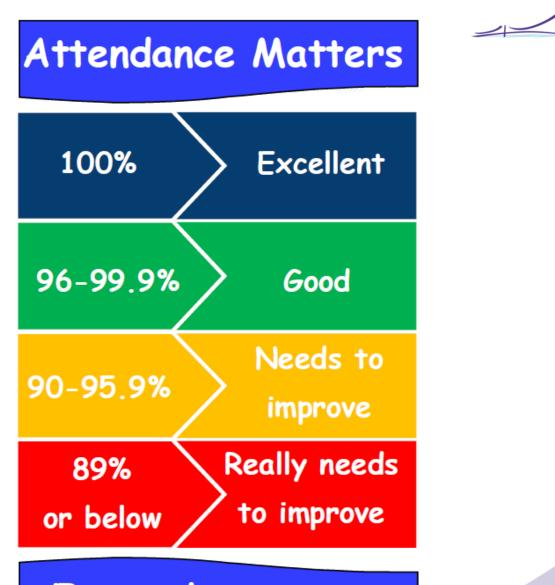


- Please ensure all children are wearing school uniform
- Long hair must be tied back
- No jewellery (stud earrings) or nail varnish to be worn
- Please make sure all uniform is labelled with your child's name and class









Every day counts

Home Learning

- Reading minimum 3 times per week (ideally everyday)
- Words in diaries (HFW)
- Phonics practise
- Handwriting practise









- Used to celebrate achievements in the class and showcase learning
- Share class news or messages
- In class reward system each child will be rewarded when they reach: 50, 100, 150 etc Dojo points
- Logins (child & parent)



Contacting School



If you have any worries or concerns please contact class teachers or pastoral staff through the school office or at the start and end of the school day.

> Pastoral Team: Michelle Smith







Any questions?